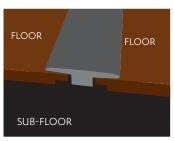
## TANDEM RW



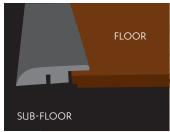
## TRIM SOLUTIONS | TRIM LENGTH 7' 10"

Trim dimensions are approximate. Trims are coordinating, color or graining may not be exact.

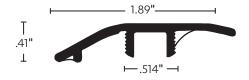


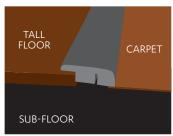
**T-MOLD** is used when joining two floors of equal height, such as in a doorway, between two rooms or in a large area where the maximum length/width is exceeded.





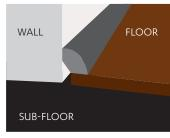
**REDUCER** is used when ending the flooring onto a surface such as concrete.



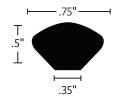


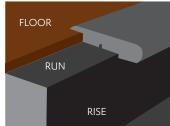
**END CAP** often times called Square Edge, End Cap is most commonly used when butting up to Carpet or a sliding glass door.



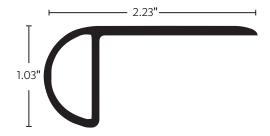


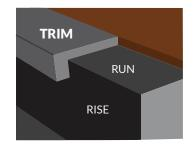
**QUARTER ROUND** is most commonly applied to cover the expansion gap between the flooring and the wall.





**STAIR NOSE** is used when ending flooring at the top of either a landing or downward staircase.





**QNOSE** Stair Nosing is made from the same product as your flooring selection, ensuring it will match your installed floors. **MADE TO ORDER** 

